

L84M, L84C - Micro- and Oil-fog lubricator Excelon® Plus Modular System

3

- > Port size: 3/8" ... 3/4" (ISO G/PTF)
- > Excelon® Plus design allows in-line installation or modular installation with other Excelon® Plus products
- > Flow sensor provides a nearly constant oil/air ratio over a wide range of flows
- > Double safety lock bowl

- > Light weight Polycarbonate bowl
- Metal bowl with prismatic liquid level indicator lens
- > High Corrosion resistance: Body and Metal bowl with electrophoretic paint finish
- All round (360°) visibility of sightdome for ease of drip rate setting
- Choice of two oil delivery systems



Technical features

Medium:

Compressed air only

Maximum supply pressure: Polycarbonate bowl: 10 bar

(145 psi)

Metal bowl: 20 bar (290 psi)

Bowl

0,2 litre

Port size:

G3/8, G1/2, G3/4, 3/8 PTF, 1/2 PTF, 3/4 PTF

Flow

Micro-fog: 73 dm³/s Oil-fog: 91 dm³/s at port size: 1/2", operating pressure: 6,3 bar (91 psi) and Δp : 0,5 bar (7.25 psi)

Start point:

0,94 dm³/s

Ambient/Media temperature:

Polycarbonate bowl: -10 ... +60°C (14 ... +140°F)

Metal bowl:

-20 ... +65°C (-4 ... +149°F) Air supply must be dry enough to avoid ice formation at temperatures below +2°C (+35°F).

Materials:

Transparent Bowl : Polycarbonate with Polyproplyene

Guard

Metal Bowl: Die cast Aluminium with PA liquid level indicator

lens

Body: Die cast aluminium

Body cover: ABS

Sightdome: Transparent PA Bowl 'o'- ring: Chloroprene

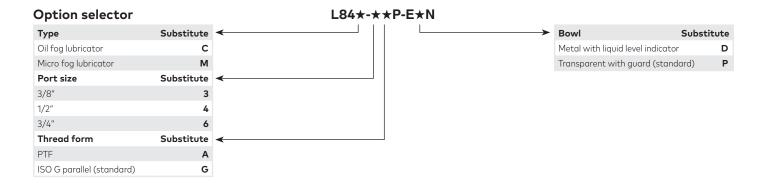
Elastomers: NBR

Technical data L84 - standard models

Symbol	Port size	Lubricator type	Bowl	Weight (kg)	Model
→	G3/8	Micro fog	Guarded polycarbonate	0,40	L84M-3GP-EPN
	G1/2	Micro fog	Guarded polycarbonate	0,40	L84M-4GP-EPN
	G3/4	Micro fog	Guarded polycarbonate	0,40	L84M-6GP-EPN
	G3/8	Micro fog	Metal with level indicator	0,53	L84M-3GP-EDN
	G1/2	Micro fog	Metal with level indicator	0,53	L84M-4GP-EDN
	G3/4	Micro fog	Metal with level indicator	0,53	L84M-6GP-EDN
	G3/8	Oil fog	Guarded polycarbonate	0,40	L84C-3GP-EPN
	G1/2	Oil fog	Guarded polycarbonate	0,40	L84C-4GP-EPN
	G3/4	Oil fog	Guarded polycarbonate	0,40	L84C-6GP-EPN
	G3/8	Oil fog	Metal with level indicator	0,53	L84C-3GP-EDN
	G1/2	Oil fog	Metal with level indicator	0,53	L84C-4GP-EDN
	G3/4	Oil fog	Metal with level indicator	0,53	L84C-6GP-EDN

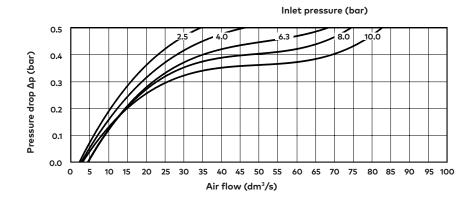




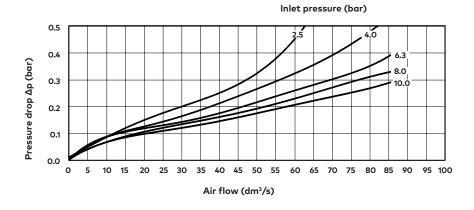


Flow characteristics

Micro fog Port size: 1/2"



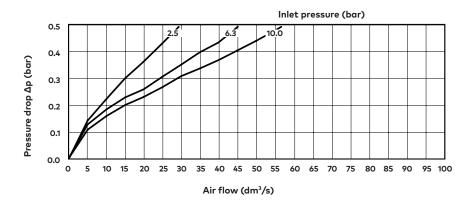
Oil fog Port size: 1/2"



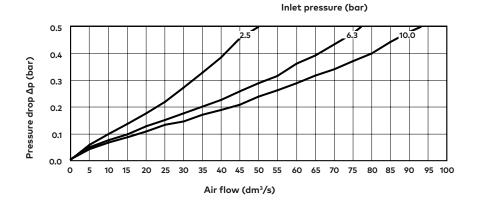


Flow characteristics

Micro fog Port size: 3/8"



Oil fog Port size: 3/8"





Accessories











Full flow porting block















(0,5 ... 8bar) *1

Page 7

0881300







Description	Cable length (m)	Model	
	0,6	NC-084FS-124MS-A	
NO.5 1 NA.0	1,0	NC-084FS-124MS-1	
M8 female to M12 male	2,0	NC-084FS-124MS-2	
	5,0	NC-084FS-124MS-5	
M8 female to free end	5,0	NC-084FS-00000-5	

*1) Flanged version. For other pressure ranges, please see data sheet 5.11.001 *2) For other pressure ranges, please see data sheet 5.11.385 *3) Q84G stand alone electronic pressure sensor module 905.

-	ao ro staria diorie electrorile pressore serisor modole
	see http://s.norgren.com/digital-gauge-iodd for data-sheet 8.900.9









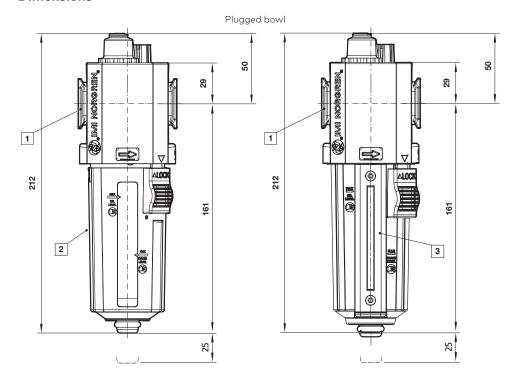


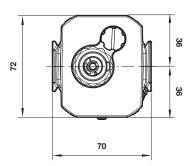
Dimensions

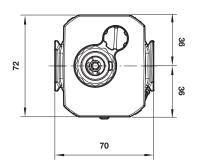
Dimensions in mm Projection/First angle









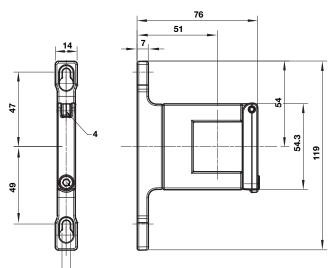


- **1** Main ports 3/8", 1/2" or 3/4" (ISO G/PTF)
- 2 Transparent bowl with guard
- 3 Metal bowl with liquid level indicator lens



Accessories

Quikclamp® with wall bracket

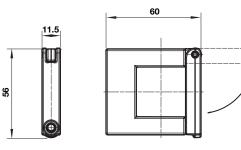


Quikclamp°

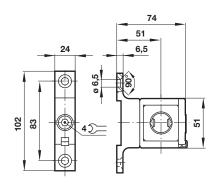




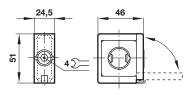




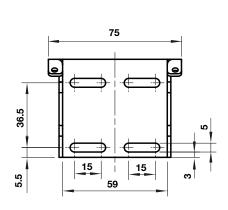
Hybrid-Quikclamp° with wall bracket

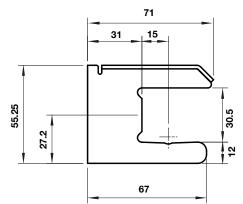


Hybrid-Quikclamp°

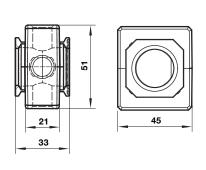


Mounting bracket





Pressure sensing block





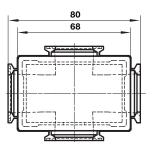
Full flow porting block horizontal

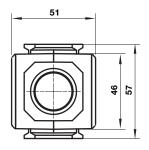
Full flow porting block vertical

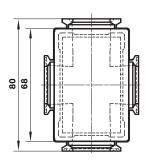
Dimensions in mm Projection/First angle

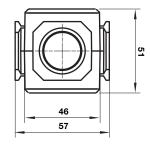




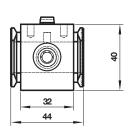


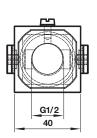




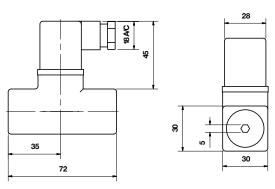


Porting block for 18D pressure switch

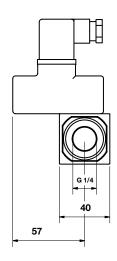


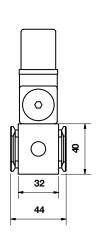


18D Pressure switch

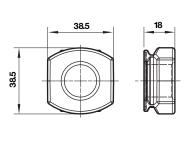


18D Porting block and 18D assembled





Pipe adaptor



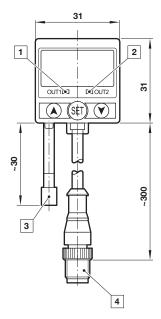


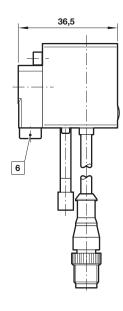
51D Pressure switch - digital

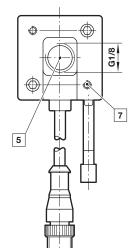
Dimensions in mm Projection/First angle











- 1 Switch OUT 1, green LED
- 2 Switch OUT 2, red LED
- 3 Dustproof protector 4 Connector M12 x 1
- 5 Inlet port
- 6 Alternative inlet port G1/8 plugged
- 7 Thread for mounting screw

Warning

These products are intended for use in industrial compressed air systems only. Do not use these products where pressures and temperatures can exceed those listed under »Technical features/ data«.

Before using these products with fluids other than those specified, for non-industrial applications, life-support systems or other applications not within published specifications, consult Norgren Ltd.

Through misuse, age, or malfunction, components used in fluid power systems can fail in various modes.

The system designer is warned to consider the failure modes of all component parts used in fluid power systems and to provide adequate safeguards to prevent personal injury or damage to equipment in the event of such failure.

System designers must provide a warning to end users in the system instructional manual if protection against a failure mode cannot be adequately provided.

System designers and end users are cautioned to review specific warnings found in instruction sheets packed and shipped with these products.